- {MZn_{aZ Vannjy® PxZyZl {Mbnl



5V{nUZx'Üá§ÝÛÜã

ž xª @{ZuaZl '(Zl Vh @ uZxb {Zl XZl { 'n_@\annjy

DI IC ÝÛÜã¹ÝÛÜä GOAL © CICLMÌ DEN ACHIEGEMEN

Ik ujZk ZI {©2 Ma'á¹Üݨ2 ZXbMAZVal njn`†O¹ÜݨŁ|ybl Zyyä¹ÜÝ MIX'' NAL bj† MIX'I nIy|k Zx'@MZI VZ'á¹ÜÝ

 $ZfbZ_{\#}$ @@n\/by/i@{|XbZy:á'ÜÝ''''' 1° :á'ÜÝ'''(|bXN/IVZ:á'ÜÝ

"IaN1VZ`y{|XZI{`ZI`N1ZkZI{`ux\W{b/Zy`Xby{xb/{1,, bXZ`;Ab{jZ`**`AZN1/aZx` 1ZN3XZxyÀ

Hxt&Z`uxnUjZk 1UNyZX`V|xxtv/|j|k `N1X`VnIX|V{`y{N<u>1`{</u>xNb\b``{aN(i_nV|yZy` nI`xZNj/l, nxjX`Nuujb/N{lbnIy`;`xNXZy`ä1ÜÝÅ

?ZVnk k ZI X M Z, 'k XXjZ Wannj WaZX jZ

ŁΖ`b'xZfbZ, 'n_abayVannjyVaZX|jZ

ÝÛÜã¹ÝÛÜä GOAL ©FACILI IE

- BuXM{Z`1nl`1?MI`Z`'NM\$\$bZy`<jM1`ž 5"À
- In {b | Z`{n`uxbnxt{b%20}N1X`ujN1`l Z, `uxnb2V{y`_xnk `` xVat{ZV{`n_` ?ZVhxX
- ".ZV|{Z`UnNXX-y`fbybnl`nl`yN{Zjjb{Z`{xNlyunx{N{bnl`<u>N</u>Xbjb{†
- In {b | Z {n ZI a M VZ yZV | xb{t k ZNy | xZy b {aZ Xby{xb/{``` Vnk ujZ{Z b y{Nj Mbn n_yNZ{t fZy{bJ jZy
- Ink ujZ{Z'XZVnk k byybon b``n_njX'yZ, Zx ujN1{

ÝÛÜã¹ÝŨÜä GOAL © FINANCEÌ AN PO A ION GOAL[©]IXZI { b_{T}^{T} MIX bk ujZk ZI { xZ*f*ZI | Z¹ ZI ZxV{bb $\$ ZI XZIV{fmxy}

 $\label{eq:label} nx \{aZ Xby\{xbk\{M X NXXZyy \{xN I yunx\{Nkbn| uZxyn| | Zj yanx{N1Zy}$

- ł xZN{IZ VN/kt uN/b1 `{n N{{x/V{`U| y`Xxb; Zxy`N1X`k ZVaN1b/y`{n`, nxi`
 b`n| x`Xby{xb/{
- $< |xy| Z Nj{Zxl M} Z J I | Z yn| xVZy$
- *k ujZk Zl {`XnV| k Zl {`NAVabAvj(y)/y)/y/y{Zk

ÝÛÜã¹ÝÛÜä GOAL ©HOME¹ CHOOL CONNEC ION GOAL©CnI {bb | Z Z_nx{y {n, NXX {xVI yuNXZI V† MIX nuZI I Zyy, b{a u| Ujb/ MIX uNXZI {y^a

- *1 VxZNyZ'u | UjbAN{lbnl 'n_Xby{xb/{'Zl XZN/fnxy'N1X'y{| XZl {'N/abZ/FZk Zl {'b' N/AXZk b/y§Z..{xN/N xxb/| jNxtNxtZN/FN1X'N{lajZ{b/y
- AxNb 'y{N<u>1 '</u>{n'| {bjb%26Xby{xb/{1Z, y'_ZZXy'{n'ab`ajb`a{'y/annj¹UNy/ZX' N/Whk ujbyak ZI {y'N1X'b _nxk N/bn1 'ì 'VxZN/IZ'y| y{Nb N/UjZ'y†y{Zk '_nx'y/annjy`{n' y| Uk b{1Z, y
- ł nl {b | Z {n xZ b Z , ZUyk{Z ZN(| xZy N1X y{x| V{| xZ Ì Vhl {b | Z {n {xNb y{N_X }
- 11\/11 Va^{··} j | k | b[·] yyn\/**b**\/[bnl ', ZUyb{Z
- @uunx{`b_nxk Mbnl MiVNkt uNbl`xZ`NxXbb``yuZVbyiw Zy{bnl`b`3nfZk UZx
- ł NAt u N/b I `{n`M{{xN/{`U| y`Xxb; Zxy`N/I X`k ZVa N/I b/y`{n`,, nxi `b` /\X/i yn I

Total Students	g	9,657	8,196	
Asian	244	2.5%	246	3.0%
Black	594	6.2%	486	5.9%
Hispanic	568	5.8%	1,124	13.7%
White	8,218	85.1%	6,206	75.7%
Economically Disadvantaged	977	10.1%	1,812	22.1%
Special Education	1,533	15.9%	1,333	16.3%
English Language Learner	57	0.6%	168	2.1%
Time in District Less than 1 Year	122	1.3%	151	1.8%

PARCC Results: 2018 Administrations

JACKSON TOWNSHIP SCHOOL DISTRICT October 16, 2018 Measuring College and Career Readiness

High School Performance

PARCC 2016-2018

COMPARISON OF JACKSON TOWNSHIP SCHOOL DISTRICT'S 2016 - 2018 PARCC ADMINISTRATIONS PERCENTAGE SCORING " 4" or Better JACKSON MEMORIAL

English Language Arts		Mathematics				
2016	2017	2018		2016	2017	2018

Grade 9	53%	54%
Grade 10	42%	49%
Grade 11	24%	37%

Algebra 1	49%	45%
Geometry	28%	29%
Algebra 2	23%	28%

COMPARISON OF JACKSON TOWNSHIP SCHOOL DISTRICT'S 2016 - 2018 PARCC ADMINISTRATIONS PERCENTAGE SCORING " 4" or Better JACKSON LIBERTY

English Language Arts		Mathematics				
2016	2017	2018		2016	2017	2018


Middle School Performance

PARCC 2016-2018

COMPARISON OF JACKSON TOWNSHIP SCHOOL DISTRICT'S 2016 - 2018 PARCC ADMINISTRATIONS PERCENTAGE SCORING " 4" or Better CARL W. GOETZ MIDDLE SCHOOL

English Language Arts				Mathematics	
2016	2017	2018	2016	2017	2018

COMPARISON OF JACKSON TOWNSHIP SCHOOL DISTRICT'S



Elementary School Performance

PARCC 2016-2018

COMPARISON OF JACKSON TOWNSHIP SCHOOL DISTRICT'S 2016 - 2018 PARCC ADMINISTRATIONS 3rd Grade PERCENTAGE SCORING " 4" or Better

	English Language Arts				Mathematics	
School	2016	2017	2018	2016	2017	2018
			39%			42%

COMPARISON OF JACKSON TOWNSHIP SCHOOL DISTRICT'S 2016 - 2018 PARCC ADMINISTRATIONS 4th Grade PERCENTAGE SCORING " 4" or Better

	English Language Arts		Mathematics			
School						


COMPARISON OF JACKSON TOWNSHIP SCHOOL DISTRICT'S 2016 - 2018 PARCC ADMINISTRATIONS 5th Grade PERCENTAGE SCORING " 4" or Better

	English Language Arts			English Language Arts Mathematics		
School	2016	2017	2018	2016	2017	2018
			46%			47%
			65%			80%
			62%			63%
			54%			44%
			58%			59%
			54%			63%

2018 District Average for ELA	= 56%
2018 State Average for ELA	= 58%

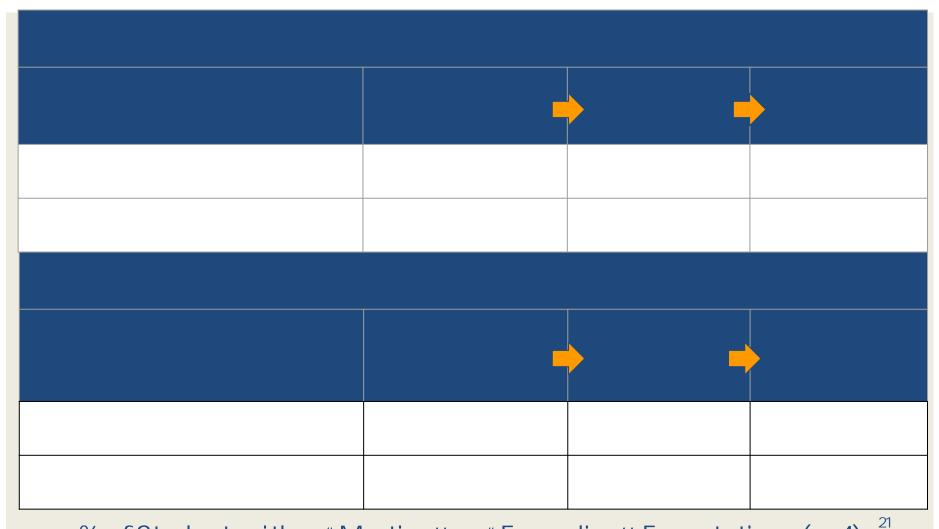
2018 District Average for Math= 58%2018 State Average for Math= 49%

Three-Year Comparison by Cohort



% of Students either "Meeting'' or "Exceeding'' Expectations (>=4) 20

Three-Year Comparison by Cohort



% of Students either "Meeting' or "Exceeding' Expectations (>=4)

Three-Year Comparison by Cohort - Literacy

_	

% of Students either "Meeting' or "Exceeding' Expectations (>=4)

Three-Year Comparison by Cohort -Mathematics

% of Students either "Meeting' or "Exceeding' Expectations (>=4)

Curriculum Updates in K-12 Media and Technology Classes; Envision Math Implementation at the Secondary Level

> Training for Problem-Based Learning Models across content areas in HS

Flexible Scheduling for More Efficient Use of Resources - Middle School Schedule Review

What's New and Improved for 2018-2019?

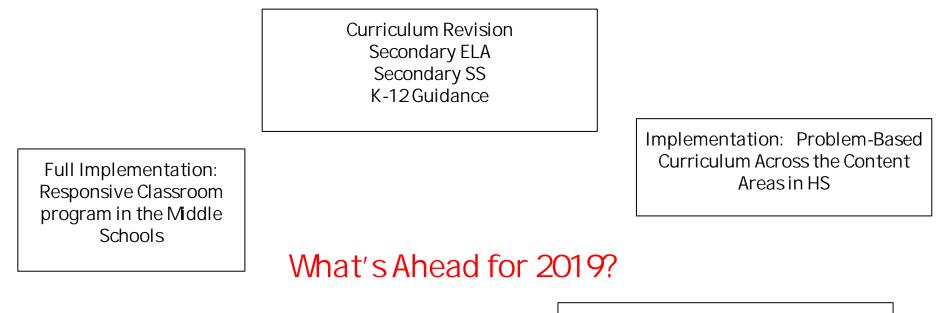
Pilot Year: OCC Dual Credit Classes in both High Schools

Ensuring A Safe and Secure Learning Environment

Cultivating a Generation of Responsible and Respectful Children Growing Up in a Diverse World (Pilot Responsive Classroom Model)

Expanding Full Inclusion Model to Grade 3

School-Designed Extended Day Programs for Struggling Learners



High School Schedule Review

Curriculum Audit ELA K-5

Continued focus on Social Emotional Learning within the schools and school community

Expansion of PreSchool Programs in Community School